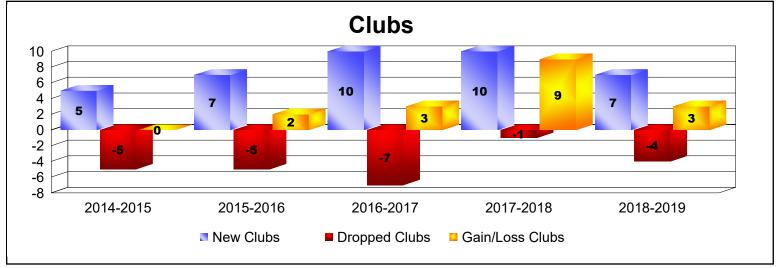
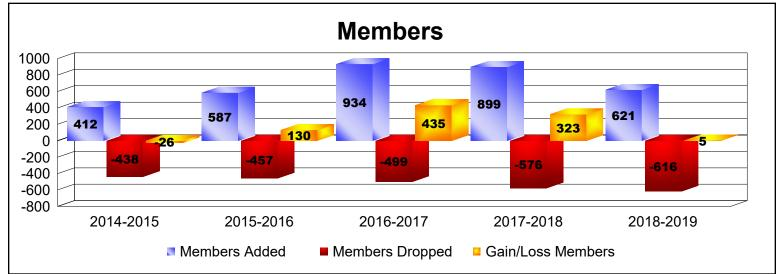
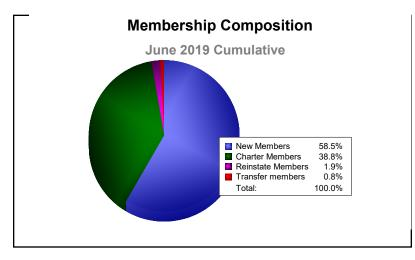
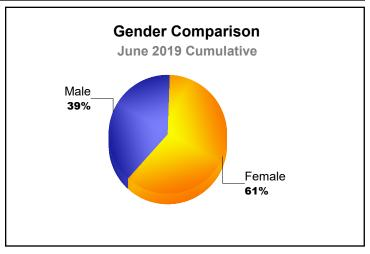
District 307B2 As of June 2019 Cumulative

Year	New Clubs	Dropped Clubs	Gain/ Loss Clubs	New Members	Charter Members	Reinstate Members	Transfer Members	Total Member Added	Total Members Dropped	Gain/ Loss Members
2014-2015	5	-5	0	261	134	10	7	412	-438	-26
2015-2016	7	-5	2	377	190	11	9	587	-457	130
2016-2017	10	-7	3	601	301	20	12	934	-499	435
2017-2018	10	-1	9	552	321	23	3	899	-576	323
2018-2019	7	-4	3	363	241	12	5	621	-616	5
Average	8	-4	3	431	237	15	7	691	-517	173









MBR0065 Page 1 of 1 10/23/2019 1:29:20PM